



MANICURE • PEDICURE COSMETIC

Instruments & Cases

Product informations & application tips







MADE IN SOLINGEN





FAVOURITES



Contents

Page	4-5	Legend / About Becker Solingen
Page	6-7	Sustainably produced – made in Solingen
Page	8-9	Ethical Style Award
Page	10-11	Nickel-free surface coating process
Page	12-13	Nail scissors
Page	14-15	Cuticle scissors
Page	16-19	Cuticle and nail nippers
Page	20-21	Nail clippers
Page	22-25	Nail files
Page	26-27	Tweezers
Page	28-29	Manicure instruments
Page	30-31	Pedicure instruments
Page	32-33	Other scissors
Page	34-35	Manicure cases
Page	36-37	Packagings & sales aids
Page	38-39	The brands



















Legend



forged and hardened special steel, high-gloss nickel-plated



forged and hardened special steel, gold-plated



forged and hardened special steel, high-gloss chromeplated



forged and hardened special steel, titanium coated



forged and hardened special steel, anti-allergenic, nickel-free VITALOY® surface refinement



Ceramic



durable, forged steel, stainless, sterilizable



Paper



As ever, the "finishing touches" may only be carried out by competent skilled workers in order to achieve the desired quality.



Glass



It is a special quality feature if oil adheres to the cutting blades or the articulation of the scissors and nippers. Regular oiling with resin-free oil extends the service life of your scissors or nippers.



wood





made in

Solingen



- leading Solingen production company for high-quality manicure, pedicure, cosmetic and shaving articles
- made in Solingen proven quality - since 1930
- ethical style award for environmentally-friendly, resource-saving production
- certified production and delivery processes according to DIN EN ISO 9001 and IFS
- OEM Manufacturer



Sustainably produced

Made in Solingen Made in Solingen

The company Becker Solingen has been specialised in the production of cuticle scissors, nail scissors, tweezers, nail nippers, cuticle nippers and sapphire nail files of premium quality **since 1930**.

Environmentally-friendly, low-polluting and energy-saving working steps are particularly important in this family business, which is now in its third generation.

All systems are equipped with ultra-modern exhaust air systems and a treatment plant for the re-use of consumption water. The in-house combined heat and power plant covers 45% of the electricity required for production. It also supplies the hot water to keep the electro-plating shop basins and underfloor heating of the entire company building at the right temperature. Residual materials which result from the production process are almost completely recycled. The consequence of this is that hardly any waste is produced.



Grinding tweezers



Scissors machine



Drilling holes in nippers













Joining files

Spot-welding tweezers

Sewing the leather cases

Certified

The steel items are manufactured with the help of state-of-the-art automation technology, robot support and experienced Solingen master craftsmen. Each product is tested separately before leaving the production halls.

Becker Solingen is certified according to DIN EN ISO 9001 and IFS. This guarantees high product quality and reliable, punctual deliveries – even in large quantities.







Winner of the ethical style award

The special award for environmentally-friendly, resource-saving production was given to ...

For the sake of the environment

Eco-Friendly materials, Re-/Upcycling design and Life-cycle design concept:

The steel and plastic materials used for production can be melted down again completely and are fully recyclable. The products themselves can be repaired or reground.

• Eco-Optimised production:

Use of the combined heat and power plant, water recycling plant and recycling of the production residues.



Milled nipper components



Scissors being straightened by a master



Water recycling plant






• Fair & Social production:

For decades, the Becker Solingen products have been packed reliably by regional social institutions and non-profit workshops.

Handmade manufacturing:

Becker Solingen products are professionally sharpened by Solinger master craftsmen. Solingen, the "city of blades", is known worldwide for its craftsmanship.




The solution for nickel allergy sufferers

Nickel-free surface coating process anti-allergenic anti-allergenic

(EU Directive 94/27/EC, Oeko-Tex 100 ff.)

With the newly developed, skin-friendly metal surface coating process known as VITALOY®, a special method has been created with which metal surfaces can be finished completely nickel-free for a long service life. Matt or glossy, also combined with chrome or gold coatings, metal parts can be reliably protected against tarnishing and corrosion. The good covering power and the high degree of hardness can even withstand strong deformations. The surface does not break and remains protected. This has been successfully tested over a prolonged period with various assays of materials in the laboratory.

The innovative, skin-friendly coating is just as visually brilliant as that of the high-gloss nickel-plated surface.




As a service provider for other companies ...

Becker Solingen offers the possibility of coating metal parts with a size of up to 15 cm in its own electro-plating shop.

We look forward to receiving your inquiries: info@becker-solingen.de Phone: ++49 (0) 212 - 22 33 40





NAIL SCISSORS



- Small scissors with mostly slightly curved blades for precise shortening of the fingernails and toenails.
- With screw for fine adjustment as a special quality feature.
- Nail scissors for left-handers:
 Ideally, these scissors are also required by everyone to cut the nails on
 their right hand, so that the nails are not crushed but shortened just as
 they should be.



TIP


- When cutting the nails, it is advisable to ensure that they
 remain so long that the nails protrude about one millimetre
 above the fingertip.
- After cutting, the rough and uneven edges of the nails should be filed.



Straight cutting edge



Curved cutting edge
The slightly curved
scissors make it easier to
shorten the nails in their
natural shape



Micro-serration
The maximum-grip
micro-serration facilitated
the non-slip shortening of
the nails



Baby Nail Scissors
The rounded tip of
the scissors enables
the injury-free, gentle
cutting of particularly
soft baby nails



Combination Scissors
The cuticle can be removed
with the fine section at the
front, while the nails can be
shortened with the rear
wider section

CUTICLE SCISSORS



- Small scissors with slightly curved blades and a very sharp cutting edge for the careful and easy removal of fine cuticles. This can be used to precisely remove a hangnail (almost detached skin tip on the nail) or superfluous skin.
- With screw for fine adjustment as a special quality feature.
- Cuticle scissors also available for left-handers.







Curved cutting edgeFor the removal of
excess skin.



TurmspitzeSuitable for the precise removal of even the smallest skin residues.

TIP

- The cuticle should be carefully pushed back with a cuticle pusher or hoof stick.
- The cuticle scissors should never be used as nail scissors, as they are more sensitive and become blunt more quickly.
- Please use only resin-free oil for long-lasting care of the scissors.

NAIL AND CUTICLE NIPPERS



- Cuticle nippers are stable instruments for the easily removal of excess cuticle.
- Nail nippers are used to shorten strong fingernails or toenails, which can then be accurately shaped and shortened.
- Nippers are available in the two qualities of "laid on" and "pushed through" and with different types of springs for easier handling.
 Detailed information can be found on page 18-19.
- The nail nippers are also available in the head cutter form, which enables them to be handled at a favourable cutting angle.
- Cuticle nippers are produced in the classic nipper shape and in a scissor shape with eye.





TIP


• Nail nippers are ideal for cutting strong or horny nails. With little force, they also enable effortless shortening of the nail without squeezing it.



NAIL AND CUTICLE NIPPERS

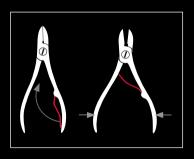


Quality from Solingen



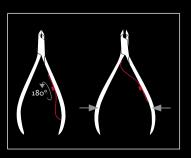
Quality Feature

First-class nail clippers are characterised by the following feature:
They move apart from one another slightly from the tip to the rear.
The gap closes only when the nippers are slightly squeezed and then cut.



Folding spring

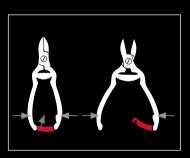
Fold the spring upwards before cutting the nails. Press both handles together to remove the nails. The folding spring is mainly used for nail nippers.



Torsion spring

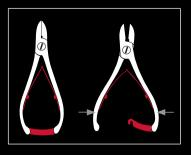
Before cutting the cuticle, turn the torsion spring upwards through 180°. Press both handles together to operate. This spring is mainly used for cuticle nippers.





Buffer spring

Before use, press the two handles firmly together so that the retaining device is released and the buffer spring is subjected to its effective force. To remove the nails, press both handle slightly together.




Double spring

Before cutting the nails, press both handles together firmly so that the retaining device is released. Now the spring can unfold its full effect. To remove the nails, press both handles together slightly.

NAIL CLIPPERS



- Nail clippers are small, handy instruments for the accurate shortening of fingernails and toenails.
- Most clippers are used by turning the lever at the top through 180° and then folding it through 180° as well to achieve the lever effect.
- Some nail clippers are equipped with a nail file or nail catcher.





USE

 The nail clippers should be applied to the nail in such a way that 1 millimetre of white nail edge remains.
 Then smooth the nail with a file.

NAIL FILES



- Nail files shorten, round, smooth and seal the fingernail.
- Sapphire nail files are made of elastic, dimensionally-stable spring steel. One side is coarse for shaping the nails, while the other side is fine for gently smoothing the nail. The tip is usually shaped as a nail cleaner, with a cuticle pusher often being integrated into the handle. The edges of the ERBE sapphire files are carefully ground after sapphire coating in order to obtain smooth edges without grains.
 This prevents injuries to the nail bed.
- The grooved file is a very special file.

 The recessed filing surface is curved and guides the nail without slipping into a groove. As with all sapphire files, there is also a coarse and a fine side here. The coarse side is used for the gentle shaping of the nails, whereas the fine side smoothes the nail edges. The grooved file is ergonomically shaped and ideal for out and about because it is small and manageable.





APPLICATION & TIPS

- When filing the nails, make sure that the nail file is always applied straight. It is important that the nails are always filed in one direction only.
- In order to create a cultivated and harmonious look, it is a good idea to keep the nails on both hands or feet the same length at all times.
- Do not use glass nail files if they are damaged.

NAIL FILES



- Glass nail files are particularly suitable for sensitive, brittle nails, but are also excellent for artificial nails. They are characterised by their gentle filing properties and their long-lasting quality, as the very fine-pored grinding surface inserted into the glass surface does not wear out. They are hygienic, easy to clean with water and suitable for allergy sufferers.
- Polishing files consist of three sides with different grain sizes.
 From coarse to fine, they are used to polish the nail surface to a high gloss.
- Ceramic files are particularly gentle during the filing process. They seal the fingernail and create very smooth edges. Ceramic files are very durable.
 They are easy to clean and therefore very hygienic.
- Sand leaf files, like most files, have a coarse and a fine side, but are intended for single use only.
- Paper files are elastic files that adapt ideally to the nail during the filing process. They usually have a coarse and a fine side. The Eco-Boards are very environmentally friendly files made of recycled material and do without a plastic core.





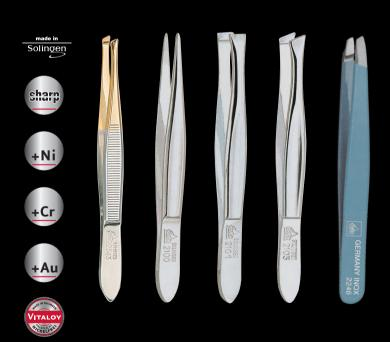
TWEEZERS




- Quality from Solingen
 Tweezers are versatile little helpers for face and body care.
- The gripping surfaces of the tweezers are precisely aligned with each other, as each individual pair of tweezers is ground by competent skilled workers to grip the hair.
- The distinction of the tweezers is mainly in the tip. This refers to the open side that grips the hair.

Mostly they are used to pluck the fine hairs of the eyebrows.

- Automatic tweezers make it easier to pluck fine hairs.
 As soon as the hair is gripped, it is automatically pulled back with a jerk.
- Anatomical tweezers for the medical field have lateral grooves on the tip for a better grip.
- Powder-coated tweezers are available in various fashionable colours.
 The tweezers are therefore visually enhanced and the material is protected.







TipSuitable for the precise plucking of the finest eyebrow hairs and removing the smallest splinters



Straight Classic, wide surface for the effortless plucking of single or several fine hairs



ObliqueThe wide, tapering gripping surface enables the fast and precise plucking of single or multiple eyebrow hairs



Angled
A narrow, inwardly curved surface for the effortless gripping of fine hairs



Automatic
The hair is automatically pulled back with a jerk after being gripped

MANICURE INSTRUMENTS



- Nail-care instruments are ideal for the preparation and care of the nail so that it is shown off to its best effect.
- Nail cleaners have a triangular tip, which is ideal for cleaning the edges of the fingernails.
- Cuticle pushers with spatula-shaped heads are perfectly suited to push back the cuticle in the area of the nail bed. The rubber hoof and the rosewood stick are also perfect for this purpose.
- Cuticle knives provide a small, sharply ground blade to remove excess cuticle.
- 2-in-1 instruments combine the characteristics of two different care instruments.





TIPS

- Before the manicure or pedicure it is advisable to soak the fingernails or toenails in lukewarm water for 5 minutes.
 A drop of oil or soap can also be added for better care.
- After the manicure, a nurturing cream can be applied.
- The cuticle should be massaged regularly with oil so that it remains supple and does not tear.

PEDICURE INSTRUMENTS



• Pedicure instruments are specially designed to treat the feet.

- The corneal rasp is an instrument used to remove thin layers of cornea and enables the treatment of sensitive areas.
- The corneal plane, on the other hand, is recommended for particularly thick corneas.
- Ceramic corneal files offer a coarse side for removing the cornea and a fine side for smoothing the treated area. The ceramic stones do not wear out. This means that the file has an extremely long period of use.





TIP

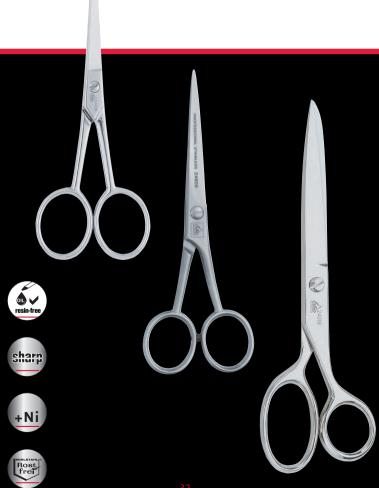
• The toenails should end with the toe and be cut straight.
This can prevent infections or in-grown nails.



OTHER SCISSORS




- With screw for fine adjustment as a special quality feature.
- The beard and nose hair scissors are perfect for trimming the beard and removing the nose hairs. Its rounded tip serves to prevent injuries.
- Hairdressing scissors are extra sharp for perfect shortening of the hair.
- Household scissors are universally applicable for paper, textile and household work.







Rounded The rounded tips enable the safe removal of beard and nasal hairs



Thinning Scissors
Toothed scissors for
thinning out the hair



Hairdressing Scissors Pointed scissors for accurate and precise hair shortening



Embroidery Scissors Fine tip, ideal for handicrafts. Excellent for threads and fine fabrics

MANICURE CASES





Quality from Solingen

- ERBE manicure cases are available in a timelessly restrained or fashionably accentuated design for every taste and in every price category.
 - with snap, zip or magnetic fastener
 - as bags, brackets or wrap cases
 - with or without buckle
 - customisable
- The cases are made of various high-quality leathers with a durable finish. The classic colours such as black and brown are available here, as well as fashionable trendy colours. The leathers are available in smooth, rough or structured versions.
- Manicure cases are available with 2 to 9 items with the original Solingen ERBE instruments in premium quality
 - stainless, nickel-plated or nickel-free (Vitaloy®) surface-finished.













PACKAGINGS & SALES AIDS



- The exclusive packaging design in elegant black combined with red accents ensures an eye-catching look.
- The revised, multi-language product information also contributes towards the elegant, high-quality and informative presentation of the products.
- The entire manicure and pedicure range, consisting of nail, skin and combination scissors, nippers, tweezers, files, planes and much more, is presented in transparent blister packs that offer the best view of Solingen's quality products.
- Many cases, razors or shaving brushes are packed in elegant gift boxes.
 The appearance is rounded off by attractive bands around the case and shaving boxes.
- Furthermore, positioning ideas such as wall systems, displays and floor display stands are available to retail partners for additional sales promotion.

















THE BRANDS



ERBE Solingen

since 1930

- Original Solingen manicure, pedicure and cosmetic articles of premium quality
- Manicure cases & toilet bags made of exclusive leather to ensure durability
- Luxury shaving accessories from Germany & Italy



Taylor of Old Bond Street

since 1854

The traditional cult brand for shaving care from Jermyn Street in London

- made in England
- for gentlemen only
- made of natural essences and particularly skin-friendly



Mondial Antica Barberia

since 1908

Luxurious, skin-friendly shaving care for the modern cool hunter



Product-Catalogues

http://www.becker-solingen.de/service



























P.O. Box 19 01 63 - 42701 Solingen Fon 02 12 / 22 33 40 - Fax 0212 / 22 33 421 info@becker-manicure.de - www.becker-manicure.de